



FORMULA BOATS

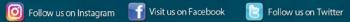
2200 West Monroe Street • P.O. Box 1003 • Decatur, IN 46733 260.724.9111 • 1.800.736.7685



YOUR FORMULA DEALER:

www.FORMULABOATS.com





© Copyright 2021 by Porter, Inc. Formula, Thunderbird and the Thunderbird logo are registered trademarks of Porter, Inc. Formula reserves the right to make product changes and improvements throughout the model year.





THE FORMULA 500 SUPER SPORT CROSSOVER is your newest and best choice for taking a time out on the water! Finally, a fifty-foot answer to your private escape with family and friends, combining a commanding offshore ride with amenities and luxury to be enjoyed by your group for pleasure and adventure. The 500 SSC offers the Formula Crossover heritage of a wide-open, single-level bowrider, inviting open station-to-station wandering.

The proven, surefooted double-step FAS³TECH° hull will take your complement of guests to dinner across the bay or on far-flung offshore journeys in speed and comfort with the confidence and might of the revolutionary all-new quad Mercury V12, 600 horse-power Verado outboards. The horizons are limitless in your 500 Super Sport Crossover! From the enclosed coupe-top salon to the aft lounge bar, the 500 SSC is a true evolution and culmination of the Formula SmartZone™ concept. From the full bow lounge forward to the expansive extended swim platform aft, you will find air-conditioned comfort, entertainment and innovation. A full-width motor-ized glass salon bulkhead allows you to choose your degree of separation or shared fun with the aft cockpit lounges and bar areas. The 500 SSC amenities below

It's all you need and more than you expected – the Formula 500 Super Sport Crossover!

Celebrating

65 Years!

FORMULA 500 SUPE	R SPORT CROSS	OVER
LOA to Transom	50′0″	15.24 m
LOA	53′4″	16.26 m
LOA OB/Trailered	53′10″/56′3″	16.41/17.15 m
Maximum Beam	14'6"	4.42 m
Approximate Weight	43,400 lbs	19,686 kg
Cabin Headroom	6′7″	2.01 m
Fuel Capacity	650 gal	2,460 L
Diesel Capacity - generator	50 gal	189 L
Water Capacity	100 gal	380 L
Holding Tank Capacity	60 gal	227 L
Bridge Clearance		
w/radar, mast down	12′0″	3.66 m
Bridge Clearance		
w/mast & VHF antennas up	19′10″	6.05 m
Draft	53"	1.35 m
Deadrise	19°	19°



the 500 Super Sport Crossover!

cabin elements that spring from their unparalleled tion-ready cellular remote control, putting mobile Crossover Bowrider, then incorporating the nimble command at your fingertips. The new quad Mercury unprecedented Formula is the logical product of the Crossover legacy, with entertaining space and features unheard of in its class.

Years in design and execution, this incredible fusion of art, performance, amenities and layout pushes the Crossover concept to its ultimate expression. At 53'4" length overall, 50' LOA to transom, and a 14'6" beam, the 500 attains unparalleled status as it is introduced with the revolutionary new guad Mercury 7.6L, V12, 600 hp Verado Outboard with two-speed transmission and steerable gearcase.



The 500 is Formula Exclusive Designer John Adams' latest iteration of offshore boating enthusiast desires, born to impress. With over 40 linear feet of cockpit space flowing uninterrupted on one continuous level, the 500 expands the Smart-Zone™ concept, fully optimizing the space with a signature side console helm, creating separate areas that foster a variety of activities and boating Heading toward open horizons or hugging the coast, preferences while encouraging authentic connection the ride is fast-paced, yet solid and secure as tions among your guests. Which Zone suits you? you pamper your guests with Formula performance Helm, hardtop salon, bow, open aft lounges, swim and luxury. Sumptuously contoured cockpit seating platform? Virtually every boater's preference is with crisp, precision stitching speaks volumes in satisfied in the 500 SSC cockpit, from up-front styling expertise. The 500's SmartZone design exhilaration in the expansive bow to the enclosed optimizes every square inch of your living space, coupe with triple command seating, to the L-shaped the key to uninterrupted entertainment possibilimidship dining lounge, U-shaped galley, enter- ties in the cockpit. Seven distinct seating areas tainment bar and dual lounge areas aft. The bow to aft offer ever-changing perspectives for 500 SSC is a true evolution and culmination perpetual sharing and discovery. of the Formula SmartZone concept. Add to that cabin accommodations – unconstrained by deck walkways or walkarounds – which offer surprising amenities previously encountered only in closed bow vessels, including a convertible dinette/sleeping berth, aft stateroom with gueen-size bed and lounge divan, private stand-up head compartment. full galley and premium AV entertainment.

the freedom of open water without the confines view at the Ultraleather™ of a traditional, narrowly defined vessel. The L-shaped raised salon side console helm maximizes Formula's offshore nook to port with foldheritage with triple command seating that is chiseled for support, yet expertly formed for ultimate and two tip-out barcomfort. Each seat bottom adjusts for options stools. Flanked by a to sit, stand or rest on the upright seat, affording Vitrifrigo ice maker your team confident command for varying seas below and lockable

// The Crossover Bowrider revolution, and activities. The sturdy composite dash features pioneered and perfected by the dual Raymarine Axiom XL 24 widescreen color team at Formula, continues to chartplotters with standard 48" Raymarine openpush perceived boundaries array radar and FLIR M332 thermal camera, with the debut of their Mercury® DTS with SmartCraft VesselView™ and newest flagship: intuitive waterproof switches logically arrayed in Liquid Black panels with bold, metallic accents. The 500 SSC also features impressive digital switching with a helm-mounted, dedicated Raymarine Axiom+ Adding to the Crossover brand with open bow and 12" display and wireless iPad™ control with subscrip-



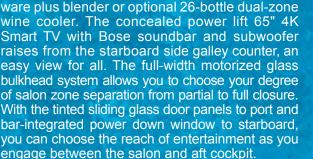
throttle, Mercury Joystick Piloting and choice of impressive leather-wrapped, polished stainless tilt steering wheel.

Powered adjustable-height footrests further customize

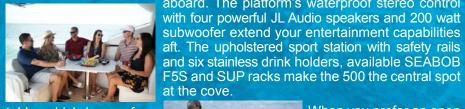
the fit, while the standard 30,000 BTU reverse cycle cockpit air conditioner with strategically placed vents incorporated into the helm and seat backs takes this command to an entirely new level. The dash-mounted Rockford Fosgate® AM/FM stereo system with Bluetooth® and USB port delivers music through 16 JL Audio® multi-color LED lighted chrome-finished speakers in the cockpit with 800W amplification and four lighted 200W subwoofers throughout. The exacting proportions at the dash are accented by an upholstered evebrow, introducing an upscale sophistication to the helm console zone. A dash storage compartment and padded mobile device station safeguard your personal electronics and valuables as you enjoy the day

The spacious salon is fully enclosed with the beautifully sculpted fiberglass hardtop. The fullwidth motorized glass sunroof with fixed moonroof aft, fully accented with dramatic multi-color LED lighting, opens to the sky, creating priceless encounters under the stars. While closed, a mid-salon 18,000 BTU air conditioner added to the helm 30,000 BTU unit keeps your guests cool in total Let your imagination soar as your crew escapes to 48,000 BTU comfort. Enjoy the panoramic

beverage center aft, the best entertaining and conversation begin here. The impressive pullout beverage center features three-tier storage with adjustable bottle keeper and assorted tempered stemware and glass-



Venturing aft, the portside U-shaped lounge wit stationary Corian table features four stainless drink holders and center pop-up LED accent light



adjustable-height cockpit table, which lowers for sunning with a filler cushion or powers into the floor for open cockpit options. To starboard, the L-shaped lounge with 54-gallon cooler below, complete with refrigerator/freezer coils, offers a quiet respite or extended bar entertainment to the bow through Formula's unique, slidetop at the touch of a button. Indeed, the entire aft and keeps your guests engaged. The forwardfor al fresco lunch, basking in the sun or enjoying—your space and seating choices. Twin fold-up a soothing sunset cruise, the 500 is ready for armrests give sure support at the forward-facing may choose.



Let your culinary passions delight many guests at the chef-inspired U-shaped kitchen, which features an expansive bi-level Corian countertop in a bi-level Corian countertop in a layout created for efficiency and enjoyment. The focus is

entertainment-ready equipment, all within easy reach. Creations are effortless with the high-capacity dual-drawer stainless Vitrifrigo pull-out fridge/ The 500 SSC brings choice to a new level. 26 drink freezer, two-burner induction range and convection holders throughout the bow and cockpit offer plenty microwave. Plentiful storage plus two counter levels of places for your guests to enjoy refreshments allow ease for onboard or catered presentations. throughout the day. And, as you head out on each Directly aft, the stainless sink with cover and design- new journey, easy-access storage offers dedicated inspired faucet centers the station flanked by a full placement for your boating gear and personal bank of hardwood dovetailed drawers, perceptively belongings. From underseat storage throughout to designed to protect your cooking tools from the ele-roomy gear lockers and points in between, 11 differments, keeping them in your favored intuitive location. ent molded fiberglass tubs and lockers, along A dedicated trash container and paper towel holder with tough, gelcoat-finished equipment holds, make ensure a ship-shape space. The entertainment your experience safe, seamless and easy. Eight bar with elevated Corian countertop and two uphol- dual USB charging ports are conveniently located stered barstools draws in the fun while at anchor, throughout, and at the end of the day, multi-color adrift or at the dock. The standard 240V electric grid is perfectly positioned in the aft cockpit, offering a swareness while soothing the soul. Underwater LED multicolor lights are standard 240V electric grid advised to the soul.

When you prefer a closer connection with your on-water experience, head aft through the sliding

glass transom door to the spacious, rear-facing portspacious, rear-facing port-side lounge which converts easily into a large two-position sun lounge. A starboard utility locker keeps four fenders safely stowed, vet conveniently at

ware plus blender or optional 26-bottle dual-zone the ready. Heading to the reef for an afternoon wine cooler. The concealed power lift 65" 4K adventure? The 500's SmartZone design means Smart TV with Bose soundbar and subwoofer easy water access off the roomy, extended swim raises from the starboard side galley counter, an platform with dual fold-down side entrance ladders easy view for all. The full-width motorized glass There is no need for imposing hullside entries that bulkhead system allows you to choose your degree limit your seating capabilities or force your crew to of salon zone separation from partial to full closure. move aside. Quite the opposite, the 500 swim plat-With the tinted sliding glass door panels to port and form with side extensions is a zone in itself, with 71 bar-integrated power down window to starboard, square feet of room, so swimmers can rinse off you can choose the reach of entertainment as you towel and transition effortlessly to the cockpit living space without thought or inconvenience to anyone aboard. The platform's waterproof stereo control with four powerful JL Audio speakers and 200 watt subwoofer extend your entertainment capabilities aft. The upholstered sport station with safety rails and six stainless drink holders, available SEABOB



possibilities. When sun protection is preferred, the open windshield and glass wind door with Corian standard SureShade extends aft from the coupe frame. Wraparound seating offers multiple views cockpit centers on versatility, yet remains ready to facing triple-wide lounge transitions to full-length connect – comfortable conversations or private starboard-side seating that sweeps widely across retreats are equally valued. Whether it's gathering the forward bow and even arcs to port, maximizing the next on-water activity you and your guests lounge. Two electrically actuated tables with filler cushions increase your dining and sunning possibilities, while two pop-up LED accent lights forward extend gatherings well into the evening. A waterproof stereo control at the portside bow plus four speakers and a subwoofer give mode and volume selection to match the mood up front When shade is preferred, the bow sun shade with

stainless supports is a welcome standard feature Designated storage for the sun shade, seating covers and filler cushions is a Formula hallmark.

ward with the flush cockpit

multicolor lights are stan-

dard to add distinctive style

underwater light show.

grain-finish flooring and 6' 7" headroom. The belongings convenient and secure. environment is yours to control, with spacious, opening windows, motor-

dow with electronic privacy mart glass, 16,000 periods air conditioning with UV

purifier and multi-color LED accent lighting. A The aft cabin stateroom is a private retreat featuring modations of a closed bow cruiser.

The U-shaped Ultraleather lounge forward is deep and spacious, accommodating friends for dinner or light-hearted entertainment at the Corian table that hinges up to reveal drink holders and lowers for sleeping at the flip of a switch. Berth legroom is easily revealed by raising the forward backrest. Storage is abundant at the backrests and under the lounge, and a dual USB charging port is conveniently located nearby.

hardwood dovetailed drawers and dedicated stateroom/office suite amenities. wine storage, spacious concealed cupboard space overhead plus a unique hideaway counter storage compartment keep it all in place. A beautifully presented multi-color LED lighted cabinet showcase, complete with tempered stemware and tumblers, makes entertaining an absolute delight Also to port is the electronics station with Rockford Fosgate stereo remote control, air conditioning control and a LaunchPort inductive charging system for the Formula-provided iPad. Digital switching controls all lighting and air conditioning as well as relays chartplotter and engine information. A separate app puts the stereo control in your hands with four cabin speakers that bring pure audio clarity while dramatic multi-color accent lighting

and appeal. The 'Sound-to-Light' with Wi-Fi control acts as a powerful design element throughout features full spectrum color choices that seam- The 32" LED/LCD Smart HDTV with soundbar lessly sync to your music, creating a multi-sensory and Blu-ray™ player is perfectly positioned to entertain your guests.

The 500 cabin provides a completely residential To starboard, the seven-position wine cooler experience through the creative, hull-to-hull, wall- brings a toast to the end of the day. Storage is to-wall utilization of space only Formula's unique cleverly optimized at the stairway pylon, includ-Crossover layout affords. Enter with ease through ing a dedicated space for the Dyson V11 vacuum the sliding door at the helm. Solid Corian steps with charging station. A roomy cedar-lined hanglead down to a fully molded cabin liner with wood- ing locker at the entryway keeps your guests'



with separate shower is a pampering oasis, blending calming lines and lighting with carecluding a vanity with

custom-molded floating vessel sink with Elka faucet, lower cabinets, large mirrored and woodgrain upper cabinets and Vacuflush® head unit. The separate shower brings relaxation with both rain and wand dual shower heads, Corian seat, intuitive toiletry keeper, four swimsuit/towel hooks with plush woven towels and tempered glass shower door.

ully appointed lower kitchen, dining lounge, a permanent queen-size bed with Aerus memory enclosed head and well-appointed aft stateroom foam mattress, so there is no need to fix up a lounge with a full sofa lounge offer the upscale accom- for primary sleeping. The bed offers a quiet respite



with an upholstered headboard with individual reading lights, quilted coverlet and pillow shams, plush throw and bed linens, plus deep side storage with shelf, wireless phone charger and dual USB charging port. The Ultraleather stateroom sofa is The portside lower kitchen is beautifully presented a welcoming space to reflect and reset. Flanked in your choice of design-inspired open grain or by dual side consoles that pair secure storage high-gloss woodgrain finishes, rich Corian counter- with technology answers, it is the perfect base for top, multi-colored LED lighted Corian wall accent so many activities, from focusing efforts remotely and brushed metallic architectural features. Culi- to sharing satisfaction over a glass of wine. Two nary conveniences include a spacious stainless sink additional wireless phone chargers, pop-up 120V with premium Elka® swivel spout and removable outlets, a dual USB charging port, stereo volume cover, overhead microwave, large pullout Isotherm control. iPad LaunchPort inductive charging stainless steel refrigerator, Keurig<sup>®</sup> coffee maker system and 32" LED/LCD Smart HDTV with and concealed trash container. A full bank of soundbar and Blu-ray player complete the

> The 500 SSC 19° deep-V hull with FAS3Tech® multi-step design and molded structural grid delivers the swift, stable Formula performance that is respected worldwide. Your horizons are mitless in your 500 SSC! Go offshore without compromise, in a vessel that so smartly balances purpose with pleasure, where every feature is on target for your needs. This is the player to define the 50-foot Crossover class – the Formula 500 Super Sport Crossover.

> > It's all you need and more than you expected the 500 Super Sport Crossover!

500 SSC Standard Equipment

NMMA Yacht Certification (pending)
 Transferable 5-Year Formula Guard

Structural Warranty (USA only)

• INEOS Maxguard™ LE gelcoat

• Standard graphic in A, B, C or D wAxalta™ Chroma Premier® basecoat & Imron® Elite clearcoat
• FAS®TECH hull w/foam-filled continuous molded structural grid

Chemically bonded & thru-bolted deck-to-hull joint

 Heavy-duty PVC gunwale w/stainless insert
 Concealed electric windlass w/digital chain counter, 250' chain, polished stainless

emote-control ACR LED searchlight Polished stainless LED bow docking lights
Stainless hardware & 316L welded rails

Stainless hardware & 316L welded rails
Stainless pull-up cleats (12), fuel fills, polished port lights w/screens (2) & oversized port lights (2)
Six Formula logo fender clips
Coupe top w/tinted, tempered windshield w/windshield wiper, washer & defogger system, port sliding walk-thru door, full coupe windshield side wings w/power side vents, large, motorized coupe-top Taylor Made® glass sunroof w/Poseidon retractable sunshades and soft panels, multi-color LED accent lighting, motorized mast/dual flagstaff w/flush mount LED spreader light, American & Formula flags & white dual air horn & Formula flags & white dual air horn
• Rockford Fosgate® waterproof transommounted stereo control & four 7.7 JL Audio®

speakers & 200W subwoofer Integrated swim platform w/two telescoping

retractable sun shade 120V/240V shorepower w/fail-safe galvanic motorized extend/retract & storage system

w/remote control shorepower & cable TV inlets, transom shower batteries, battery parallel emergency switches, remote engine trim switches & fender (4 included)

storage inside
Four full-spectrum color LED underwater lights w/wireless control & 'Sound-to-Light' stereo integration Swim platform upho

stainless drink holders & sliding safety rails 500 SSC Cockpit
• Continuous molded deck & cockpit liner

 Woodgrain vinyl decking throughout full cockpit & swim platform Six dual USB charging ports – aft cockpit (3),

bow (2) & sunpad (1 20 pòlished stainlèss drink holders
 Cockpit/swim platform white LED courtesy

lights w/remote control
Cockpit multi-color LED lighting system Integral 316L safety rails Weather-resistant cockpit seating featuring Pre-Fixx® coating, Tenara® eleme

marine panel construction 500 SSC Helm Station

 Molded composite dash in Charcoal or Mocha w/Liquid Black panels, Ritchie® compass, Dual chartplotters w/depth sounder & remote key-pad, illuminated waterproof accessory switches, E-T-A® circuit breakers, auxiliary 12V outlet, two dual USB charging ports, captain and first mate wireless charging mounts, choice of tilt wheel in leather-wrapped stainless, dash storage compartment & padded mobile device station

Mercury Digital Throttle & Shift (DTS) controls w9" SmartCraft® VesselView

Mercury® Joystick Piloting for Outboards

Mercury® Theft Deterrent System arine® Axiom+ 12 display & wireless iPad control Raymarine 48" Open-Array Magnum Radar

Raymarine forward and aft facing cameras

w/augmented reality VHF radio w/antenna

Safety ignition tether & Bennett® trim tab

• 30,000 BTU reverse cycle cockpit air conditioner & mooring windshield sun cover Dash multi-port air boost ventilation system Rockford Fosgate AM/FM stereo w/Bluetooth, USB port, dash-mounted stereo control w/full

color display, chartplotter integrated stereo
control. MP3 port, bow stereo remote, eight

• Four 6½" JL Audio speakers
• Two dual USB-A/USB-C charging ports speakers, 1000W stereo amplification & three

200W subwoofers Subscription-ready SiriusXM™ Satellite Radio 500 SSC Cabin Galley Triple helm & companion seating w/individual multi-color LED lighted cabinet showcase w/

sit, stand or rest positions & power adjustable backrest ventilation system
• Powered adjustable triple helm seat foot-

rests w/woodgrain vinyl decking tops
• Pullout Yeti® Tundra® 35 cooler for dock lines (6 included) & hydrostatic automatic inflatable PFDs (6 included)

500 SSC Bow Zone Modular wraparound bow seating/sunpad system w/triple-wide forward facing bow Two powered, adjustable-height bow tables w/

woodgrain vinyl decking tops, table covers storage for sun shade, seating covers

 Recessed bow rails & two pop-up LED Bow sun shade w/stainless supports

Dedicated glass wind door w/Corian frame All-weather bow cockpit cover in color-coordinated non-fading Sunbrella fabric

v/Seamark™ vinyl undercoating

 Salon tinted, tempered glass enclosure w/ integrated power down window to starboard

18,000 BTU reverse cycle air conditioner

dedicated cushion storage below
• 25-quart ice maker w/dedicated water reservoir Pull-out Beverage Center w/assorted tempered stemware & glassware, adjustable

bottle storage & blender or 26-bottle dual-Power lift 65" LED/LCD 4K Smart TV w/ Bose soundbar, subwoofer & Blu-ray player

 Salon galley w/Corian countertops, stain-less sink w/Elka faucet & Corian cover, pullout 120V/12V Vitrifrigo All-In-One dual drawer refrigerator/freezer w/stainless front concealed dual-burner induction cooktop w/ glide-away lid & safety switch, Samsung PowerGrill Duo convection microwave over

& cabinet storage, tilt out trash container paper towel holder, 120V GFCI outlets, water

level gauge & fire extinguisher • Entertainment bar w/elevated Corian countertop & two upholstered barstools w/footrests

emand water system w/100-gallon capacity & on 500 SSC Aft Cockpit

 Starboard L-shaped aft lounge w/storage & 54gallon insulated cooler w/refrigerator/freezer
coils & digitally controlled thermostat,120V

• Portside U-shaped lounge w/storage below
& stationary Corian table w/four drink holders
& pop-up LED accent light, or powered. adjustable height cockpit table w/woodgrain vinyl decking top, table cover & filler cushion

Aft-facing son lounge w/multi-position
 Aft-facing sun lounge w/multi-position
 backrests & storage for available SEABOB
 Sliding glass transom door w/Corian frame
 240V Gaggenau® electric grill w/pop-up LED
 accent light in aft cockpit
 Aft cockpit enclosure w/easy-mount zippers
 in color-coordinated non-fading Sunbrella®

Aft cockpit seating covers

500 SSC Cabin Dash-integrated sliding cabin door
 Color-coordinated Corian cabin entry steps
 Woodgrain-finish flooring throughout cabin
 Tinted cabin skylight & forward cabin window

Electronic drawer lock system

& additional under-stair drawer storage

 Ultraleather™ lounge & powered adjustableeight Corian table w/flip-in cocktail c drink holders, filler cushions & fire extinguisher player & multi-color LED accent lighting

tempered stemware & tumblers, multi-colored LED lighted backsplash panel, full Corian coun tertop, stainless sink w/Elka® swivel spout & Corian cover, pull-out Isotherm 120V/12V stair

less refrigerator, microwave, Keurig® coffee maker & concealed trash container
• Electronics station w/Rockford Fosgate control, table switches & LaunchPort

inductive iPad charging system
• 20-gallon 120V water heater 500 SSC Cabin Head

 Molded private head compartment w/vanity, open-grain or high-gloss finish doors, upper custom-molded sink w/Elka faucet, Corian flooring & porcelain Flush and Forget® Vacu-Flush® head w/60-gallon holding tank & dock-

side pumpout

Separate shower room w/rain & wand dual shower light, four swimsuit/towel hooks & plush woven tower 500 SSC Cabin Aft Stateroom

 Aft stateroom w/privacy curtain, queen-size memory foam bed w/quilted coverlet & pillov shams, plush throw & bed linens, side storage w/shelf & wireless phone charger, dual USB-A/USB-C charging port, 32" LED LCD Smart HDTV w/sou Ultraleather settee & dual side consoles w/drawer storage, dual USB-A/USB-C charging

port, two wireless phone chargers, pop-up 120V outlets, remote stereo volume control & LaunchPort inductive iPad charging system leading lights – 2 above bed & 2 above settee

 Automatic cabin bilge pump w/high water alarm 500 SSC Equipment Room/Engines

 Quadruple Mercury 7.6L V12 600 outboard engine installation rcury Verado white outboard engines

Equipment room access hatches (1 salon

• Four starting & three auxiliary marine batteries w/battery retainers Sea chest raw-water manifold system

 Galvanic corrosion protection systems
 Bennett XPT Premier dual-ram hydraulic trim tabs • 16 KW/120V diesel generator w/sound shield, battery & 50-gallon tank

Seakeeper® 9 gyro stabilization system. 240\

500 SSC Available Equipment 500 SSC Exterior Flagship graphic in A, B, C or D full hullside color w/Axalta™ Chroma Premier® basecoat

& Imron® Elite clearcoat • Flagship Fusion in A, B, C or D full hullside multi-color fade effect w/Axalta™ Chroma Premier® basecoat & Imron® Elite clearcoat

 Polished stainless tow eve w/shackle quar (SUP) rack system Carbon fiber gangway w/rails & mounts

 SEABOB F5S premium underwater scoote w/quick charger, star white SEABOB F5S premium underwater scooter

w/quick charger & color coordinated graph 500 SSC Cockpit

Raymarine 1,000W CHIRP™ transducer • FLIR M364™ thermal camera

w/electronic privacy smart glass
• Sliding portside cabin window w/screen

Cedar-lined hanging locker
 Portable Dyson V11 Vacuum w/dedicated

500 SSC Cabin Salon

Custom décor pillows & draperies
Motorized Poseidon pleated blind systems
16,000 BTU reverse cycle air conditioner w/ Breathe Easy™ photocatalytic Nano-Mesh UV air purifier & digital touch control • Illuminated 120V & 12V electrical panels

500 SSC Cabin Macerator discharges
Gray water holding system
TV3 high-definition satellite TV

system (requires Dish service) 500 SSC Equipment Room/Engines

www.formulaboats.com

(requires Mercury service

TracPhone® LTE-1 WiFi hotspot (requires

SiriusXM Satellite Marine Weather Receive

(requires SiriusXM service)

Remote joystick w/remote bow thruster control (located in utility locker)