

THE FORMULA EXPERIENCE -LIVE IT NOW!

Life on the water is waiting for you. Formula makes it easy with everything you need in one impressive package. Whether it's a versatile Formula Crossover, Bowrider or Sun Sport, now you can break free from conventions and enjoy all that boating was meant to be! The Formula fleet combines all the features you like best in a clever, versatile design that's as practical as it is beautiful – double and triple helm seating, wraparound lounges, entertainment wetbar, convertible aft facing sun lounge and a larger swim platform. Contrasting textures, integrated blue LED lighting and recessed alcoves add interest while stainless railings and drink holders set in eye-catching Corian[®] all confirm Formula's position at the forefront of marine design.

New for 2022 is the 500 Super Sport Crossover – the flagship of the SSC line! A fifty-foot answer to your private escape with family and friends, combining a commanding offshore ride with unprecedented amenities and luxury. The 500 SSC features the Formula Crossover heritage of a wide-open, single-level bowrider inviting open stationto-station wandering. The horizons are limitless in your 500 Super Sport Crossover! Also new for 2022 is the 380 Super Sport Crossover with revolutionary new twin Mercury 7.6L, V12, 600 hp Verado Outboards with two-speed transmission and steerable gearcase.

The possibilities are endless with Formula. Select your preferred options or design your ultimate, personalized dream boat with FormulaFlex™ to tailor graphics, upholstery and electronics to your liking. When you order your Formula you have the opportunity to work with our sales team and project engineer directly or visit our headquarters for a truly immersive experience as you make your vision a reality. Enjoy receiving photos as your personalized dream boat advances through production, plus a complete set of photos at delivery. Want a more involved view? Arrange for a tour and personally observe your boat's progress – we would love to host you.

For 2022, a newly redesigned Graphic A for the CBR, BR and SS lines and Graphic D for the SSC/ASCs, along with a new Fusion Graphic on the SSC/ASC Graphic D are fresh, new options. With Formula-Flex, accent colors are interchangeable, rewarding those with creative imagination and a perceptive eye. MyWay[™] upgrades put you further in the designer's seat with the full range of Pantone[®] and automotive colors at your fingertips. Want your Formula to match your vehicle? Or your alma mater? Or the color of her eyes? You can with FormulaFlex MyWay. Formula 2022 cockpits offer fresh new updates, bringing the best on-water experience to you and your crew. New accent vinyl colors of Diamonds White and Regatta Blue expand your choices, plus FormulaFlex gives the ability to choose upholstery colors in every model to further communicate your individuality. For even more fun in the water, a convenient under mount swim seat is available when you choose the water sport swim platform. And now, Rockford Fosgate stereo systems in the 310, 330 and 350 bring multi-zone/ multi-source functions and a full-color remote as enjoyed on larger Formulas. Also, wireless dash chargers are now standard from the 310 on up, and JL Audio M6 speakers are available on the 310 and larger Formulas and standard on the 430 and 500 models for high performance clarity.

All new fabrics create your personalized luxury haven in the 2022 Formula cabin – a place to experience true quality while echoing your own inspired style through personal selections of new cabinetry, Corian surfacing, flooring, and fabric options. Three cabin themes of Moonlight Bay, Cobblestone Cove and Gold Coast Beach are all timeless and give you room for your designer eye to break the mold. Ultraleather choices, open-grain and high-gloss cabinetry finishes plus many flooring options offer a broad scope in décor possibilities. FormulaFlex allows the enjoyable experience of designating pillow, drapery and bedspread fabrics from beautifully coordinated collections. You'll celebrate in all the extra detailing of your chosen model.

Formula knows how important your time out on the water is. With a Formula, each experience is now a memory in the making with family and friends. Whether you have a few hours or a weekend, there's a Formula model for you. Choose a sporty BR or SS model or discover the best of dayboating and overnighting in the extraordinary Crossover line with roomy bowrider fun plus a dayinto-night cabin with full standup headroom.

Get out on the water and live life on the waves – it's now easier than you've ever imagined to personalize your Formula for your greatest time out on the water!

> **LIVE IT NOW** on the 2022 Formula of Your Dreams!

> > DRMULA



• Fiberglass Outboard Boats

Sterndrive Bowrider Boats

• Sterndrive Cuddy and Express Boats



FORMULA presents the 2022 line of best

designed, best built pleasure boats on the water today.

CELEBRATING 66 YEARS of ongoing advancement in marine manufacturing, Formula's tradition of excellence continues to surpass expectations with the ultimate goal of providing consistently gratifying experiences on the water with family and friends.

SINCE 1976, Formula has been 100% owned and managed by THE PORTER FAMILY, focused on continual product improvement throughout the line, from the smallest Bowrider to the superlative 500 SSC. A dedicated team of employees do their best every day, combining premium materials with detailed fit and finish to achieve the extraordinary standard of quality required in a Formula.

The FORMULA DIFFERENCE

THE PORTERS invite you to join the ever-growing family of boaters who experience a reassuring difference with Formula. That difference is the result of fine-tuned design, authentic craftsmanship and a company-wide insistence on excellence. It means you'll enjoy more priceless moments with family and friends each time you boat. The Porter family wouldn't settle for less, and neither should you.

JOHN ADAMS, EXCLUSIVE DESIGNER

- Responsible for each Formula's sleek lines and outstanding performance
- Achieved through his eminent blend of form and function
- Each unique design first becomes a 3D image, then a full scale reproduction and finally the master mold



As LIFELONG BOATERS, the Porters realize



the importance of responsive, customer-oriented service for owners, addressing issues through area dealerships, authorized service centers and the technical assistance team located at the manufacturing facility.



Victor B. Porter Edmary 3, 1931 - October 94, 2021 Chairman Emeritas of Formula Boats - Age 20



Formula lost a huge part of its founding vision in October of 2021. Vic Porter, who purchased the company with his family in 1976, passed to his eternal reward. Vic insisted on visionary design, superior execution, and,

1

most importantly, a satisfied and pleased customer. We will never replace him, but Vic prepared and passed his vision and ethics on to the second, third and fourth generations of the Porter family. Vic will always be missed, but he leaves a lasting legacy in Formula Boats.



FORMULA QUALITY

- 575,000 square foot manufacturing facility built specifically for powerboat production
- Based in Decatur, Indiana, the Porters' home town
- Consistent procedures carried out with solid workethic dedication
- Utilizing the latest technology to its greatest advantage
- Corporate, sales and production all under one roof for ongoing collaboration in creating each boat

FORMULAFLEX OFFERS INDIVIDUAL PERSONALIZATION

- Graphic color choices are interchangeable to communicate your personal style
- Choose upholstery base, accent and piping colors to your individual preference
- Wide choice of cabin fabrics, Corian surfaces and cabinetry make it uniquely yours
- Positioning of electronics can be further personalized
- FormulaFlex MyWay[™] upgrades offer virtually unlimited graphic color selection, plus more cockpit, cabin and electronic choices





The Formula DIFFERENCE Best From Start to FINISH





LAMINATION PROCEDURES Assure Durable Beauty

- Computer programmed cutting produces custom-ply, bi-axial and tri-axial fiberglass and Coremat[®] shapes
- Hand-laid composites and resin carefully layered with optimal cure time in thoroughly maintained molds
- High shear strength Corecell[™] in hullsides 29 feet and up
- Premium AME[®] 5001 resin: first two CBR/BR/SS hull layers, all SSC/ASC hull layers – no barrier coat needed as with lower grade resins



Formula is Famous for PERFORMANCE EXCELLENCE

- Unique performance heritage with over 65 years of offshore boating experience
- Proven deep-V Formula hull configuration
- Exciting pace with responsive handling
- Solid, enjoyably smooth ride
- Super Sport/FAS³TECH[®] multi-plane hull technology for fast-paced, solid performance, increased range and soft re-entry
- Formula achieves high performance with confident control and solid, exhilarating ride

 Every square inch at its

strongest – no problem areas to patch

areas to patch with Kevlar strips



Superior STRUCTURAL REINFORCEMENT Assures Legendary Performance

- Resin-encapsulated, suspended cross-framed stringer and bulkhead system securely bonded to CBR/BR/SS
 hulls with biaxial laminates for optimal force distribution
- Unique, custom-engineered Super Sport/FAS³TECH matrix a unitized fiberglass grid with premium AME[°] 5001 resin bonded to all SSC hulls with Plexus[°] adhesive
- Stringers and matrix foam-filled for vibration dampening and solid ride
- Additional structural reinforcement custom fiberglass shapes, or pultrusions, in hull bottom and along gunwales
- Deck and hull inseparable chemical Plexus bond plus stainless steel bolts through heavy backing plates



Vibrant, LONG LASTING FINISH Far Surpasses All Others

- Premium Ineos Maxguard[™] LE gelcoat the base on all Formulas
- Unique Axalta[™] ChromaPremier[°] basecoat/Imron[°] Elite clearcoat graphic process never chalks, fades or needs to be buffed back like the colored gelcoat others commonly use

• Multi-stage process creates brilliant metallic designs – impossible with gelcoat or Imron paint alone

- Stunning graphics with no accent tape striping applied
- Wide selection of color and design options unlimited personalized color expression with FormulaFlex MyWay™ upgrade

FORMULA COCKPITS Lead in Versatility and Crowd Pleasing Comfort

- Multi-purpose design innovations bring more fun on the water
- The ever-important flush cockpit for safety and ease
- Cockpit seating cleverly transforms for all-out performance runs or relaxing conversations in the round
- Aft facing lounge easily converts to expansive sunpad great for in-water activity at anchor
- Beautifully integrated SS steps and deck walkway for ease and safety
- Formula signature double-wide adjustable helm seat lets you share boating experiences together – triple-wide in SSC/ASC





Only the BEST COMPONENTS Make it Into a Formula

- Formula tests extensively for quality and endurance
- If a proposed item fails, it won't be in your Formula
- All railing is low-carbon 316L stainless steel highest marine-grade available
- 316L stainless custom cleats installed with stainless lock nuts and backing plates
- Virtually all hardware is 316 stainless, far superior to merely electropolished, lower-grade stainless
- Hardware thru-bolted with chrome-plated stainless fasteners
- Inserting flexible O-rings ensures a watertight seal

Formula ELECTRICAL SYSTEMS Keep You On

- The Water
- CANE) Connections individually hand-crimped and heat-sealed with double-wall shrink tubing using corrosion-resistant tinned wire
- Never using less reliable, preinsulated connector common in the industry
- For longer runs, color-coded wiring neatly routed through flexible, protective conduit
- Easily reset E-T-A° circuit breakers shield systems from excess current damage
- Heavy-duty marine-grade batteries installed for added reliability
- All boats equipped with dedicated starting batteries



AUDIO VISUAL EQUIPMENT Offers the Latest in Technology

- Premium stereo systems throughout with dash and transom remotes standard
- Lighted cockpit speakers and subwoofers standard on 310 and larger
- Bluetooth and multiple USB charging ports standard on all models
- Standard MP3 and USB ports

THEFE

222

-siza

- Dashes feature wireless charging stations from the 310 on up, two stations on all SSC/ASC
 - Subscription-ready SiriusXM[™] Satellite Radio
 - Larger LCD HDTVs throughout with Smart TV features
 - All cockpit TVs 38 feet and up, plus all cabin TVs, feature WiFi-enabled Blu-ray Disc players

SUPERIOR SEATING With the **Highest Quality Construction**

- Waterproof marine materials no wood throughout cockpit
- Rotocast, Starboard[®] and StarLite[®] XL seat cores guarantee longevity
- DriFast[®] foam Preshaped, contoured anti-microbial foam
- Remarkable DriFast[®] foam does not retain water
 - Computer-patterned and CNC cut shapes assembled into highly detailed forms by skilled sewers
 - Rugged, outdoor-grade vinyl upholstery higher density, tear-resistant with special backing
 - 36-ounce White, Moondust and Morning Sand base vinyls treated with PreFixx to resist staining
 - Accent vinyls color-permeated throughout
 - High-grade Tenara[®] thread does not deteriorate from UV, cleaning agents or saltwater

Precision, double-needle stitching

components

🜌 Tenara

BOATING SATISFACTION Makes All the DIFFERENCE







EVERYTHING YOU NEED For a Day of Fun



- The integrated wetbar, a Formula hallmark, features genuine Corian^o counter, large sink, trash container and cooler or refrigerator for easy entertaining – available on 270 and 290, standard on 310 and larger
- Highest number of polished stainless steel drink holders within easy reach
- Head door solidly secure with only one latch
- Smoothly finished fiberglass storage compartments stay open with gas spring or special hinge design
- Generous storage for all your gear, including dedicated storage for tables, filler cushions and fenders

Genuine CORIAN COUNTERTOPS — Not an Imitator

- Advanced blend of natural materials and pure acrylic polymer
- Uniquely hand-crafted by Formula
- Remarkably durable, seamless surface
- Nonporous and easy to clean stains do not penetrate



Luxurious ULTRALEATHER LOUNGES

- Perfect setting for relaxation and entertainment
- Richly textured appearance and supple feel of fine leather
- Surprisingly tough and durable spills wipe up easily



FORMULA'S HELM STATION

 Double and triplewide seating with options to sit, stand or rest on the upright seat



 Sturdy composite dash features digital shifters/throttles and intuitive waterproof switches within easy reach

FORMULA

- Illuminated gauges, digital instrumentation and navigational electronics logically arrayed on sleek, liquid black dash panels
- Raymarine Axiom XL chartplotters available on all SSC/ASC models
- Positioning of electronics can be further customized with FormulaFlex[™]
- Impressive leather-wrapped, polished stainless steering wheel

THE FORMULA CABIN — A Sumptuous Retreat



- Luxurious Ultraleather™ lounges, beautifully finished cabinetry, upscale Corian° surfaces and solid wood tables for a pleasing residential environment
- Décor selections feature
 fabrics that enhance each

theme – even further personalization with FormulaFlex

- 350 and up offer choice of custom quilted bedspread with pillow shams, linens and embroidered towel sets
- Woodgrain-finish flooring and wood entry steps complement your selected cabin décor
- Wall and ceiling panels fit precisely no tell-tale bead welt or screw cap covers to mask shortcut assembly

FLAWLESS CABINETRY — A Formula Standout Feature

- Solid, precision construction at its core
- CAD/CAM routers cut, drill and shape materials for exacting assembly and fit
- Cabinetry constructed with thru-bolted aluminum extrusions and stainless steel L-brackets
- Cabinetry units are securely bolted to the hull
- Cabinet doors remain closed under way with perfect joinery and top quality locking latches
- Drawers are all premium dovetailed hardwood maple construction











Formula ENGINE ROOMS

- **Offer Reassuring Safeguards** • Electric engine access, meticulous hose routing, and wiring secured in flexible conduit
- Standard fume detector and automatic fire extinguishing system
- All sterndrive engines thrubolted using heavy-duty cast aluminum mounts and backing plates – far superior to lag screwing directly to stringers as in many other boats
- Available sterndrive external freshwater flush or automatic outboard flushing system
- Sterndrive and outboard engines securely mounted through sturdy composite transom

Formula's TECHNICAL **ASSISTANCE GROUP Offers** Vital Support

- Quick, accurate advice to dealers helps resolve service issues
- Timely updates to dealers on product changes and service programs

FORMULA SERVICE Keeps **Owners on the Water Through** a Qualified Network

- Formula dealers offer expert full service along with new and pre-owned sales
- 130+ service-only dealers, Authorized Service Centers, provide multiple quality alternatives for most areas
- Find all locations on the Formula website



Each Formula Must Pass EXTENSIVE TESTING

- All boat instruments and systems fully engaged and evaluated in a test tank
 - Engines are powered up and run through diagnostics while in gear
 - Continuous water spray confirms seals

around deck hatches, hardware and along windshield

New hull designs, engine packages, materials and equipment evaluated through testing on open water

Formula's quality

- program assigns a team of inspectors to examine each finished boat as if they were the buyer - reinforces the importance of consistent, premium quality throughout the entire facility
- New owners enjoy The Formula Difference from day one

FORMULA GUARD Coverage on Every New Model

- Protects each Formula owner's investment
- 10-year structural warranty
- 5-year limited protection plans on all components, accessories, engines and outdrives
- Free Monthly Reliability Inspections for first year of ownership
- 24/7/365 factory hotline for emergency assistance
- 5-year VesselVanguard[®] Yacht Management System subscription and SeaTow **Gold Card membership**
- 5-year warranty includes labor and replacement materials plus allowances for travel, haul out and towing
- All warranties, subscriptions and memberships fully transferable to subsequent owners
- High value remains strong to trade up

Formula Consistently Earns the Coveted **MARINE INDUSTRY CSI AWARD**

• Evaluation program impartially administered by the marine industry, not from company questionnaires

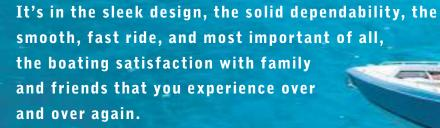
st-L

- Earned awards in Fiberglass Outboard Boats, Sterndrive Bowrider Boats and Sterndrive Cuddy & Express Boats
- Important customer satisfaction achievement check other boat companies for their industry ratings

The Formula Team Goal is **OWNER SATISFACTION**

 Formula is National Marine **Manufacturers Association** Certified, using American **Boat and Yacht Council** standards





THE FORMULA DIFFERENCE

AND THAT MAKES ALL THE DIFFERENCE IN THE WORLD!







BLACK ONYX METALLIC Flagship Graphic B w/Steel and Silver Diamond Accents White Cockpit with Black Accent Striping and Steel Piping



www.formulaboats.com



240 Bowrider Specifications

LOA	24´0″	7.32 m
LOA w/Extended Swim Platform	25´4″	7.72 m
Maximum Beam	8′6″	2.59 m
Approximate Weight	5,150 lbs	2,336 kg
Fuel Capacity	55 gal	28 L
Water Capacity (opt.)	10 gal	38 L
Holding Tank Capacity (opt.)	10 gal	38 L
Bridge Clearance	4′8″	1.42 m
Bridge Clearance w/Sport Arch	7′8″	2.33 m
Bridge Clearance w/Samson		
Sports Razor Wakeboard Tower	8′3″	2.51 m
Draft	36″	.91 m
Deadrise	20°	20°







REGATTA BLUE METALLIC Flagship Graphic A w/Garnet and Silver Diamond Accents Moondust Cockpit with Regatta Blue Accent Striping and Garnet Piping www.formulaboats.com



270 Bowrider Specifications

8.23 m 8.66 m 2.59 m 2,960 kg 382 L 53 L 49 L 1.52 m 2.36 m

2.62 m 2.26 m 1.02 m 22°

LOA	27′0″
LOA w/Extended Swim Platform	28′5″
Maximum Beam	8′6″
Approximate Weight	6,525 lbs
Fuel Capacity	101 gal
Water Capacity (opt.)	14 gal
Holding Tank Capacity (opt.)	13 gal
Bridge Clearance	5'0"
Bridge Clearance w/Sport Arch	7′9″
Bridge Clearance w/Samson	
Sports Razor Wakeboard Tower	8′7″
Bridge Clearance w/Sport Top	7′5″
Draft	40″
Deadrise	22°













BLACK ONYX METALLIC Flagship Graphic C w/Silver Diamond and Garnet Accents Moondust Cockpit with Dynasty Black Accent Striping and Garnet Piping



(eb (b

8



(E) (E)



www.formulaboats.com

FORMULA









9



290 Bowrider Specifications

.OA	29´0″	8.84 m
.OA w/Extended Swim Platform	31′9″	9.68 m
/laximum Beam	9´0″	2.74 m
Approximate Weight	8,950 lbs	4,060 kg
uel Capacity	112 gal	424 L
Vater Capacity	19 gal	75 L
lolding Tank Capacity	22.5 gal	85 L
Bridge Clearance	5′10″	1.77 m
Bridge Clearance w/Arch	8´2″	2.49 m
Bridge Clearance w/Sport Top	7´11″	2.41 m
Draft	40″	1.02 m
Deadrise	22°	22°

CRYSTAL BLUE METALLIC Flagship Graphic B w/Deep Regatta Blue and Silver Diamond Accents White Cockpit with Crystal Blue Accent Striping and Regatta Blue Piping

- LA WE











1.1

64

DRMULA V

30.61

The second





11

310 Bowrider/Sun Sport Specifications

MERCURY

LOA	31′0″	9.45 m
LOA w/Extended Swim Platform	32′8″	9.96 m
LOA OB/Trailered	34′9″/36′10″	10.59/11.23 m
Maximum Beam	9′6″	2.90 m
BR - Approx. Weight w/Hardtop	10,250/10,825 lbs	4,649/4,910 kg
SS - Approx. Weight w/Hardtop	10,125/10,700 lbs	4,593/4,854 kg
SS - Cabin Headroom	5′4″	1.63 m
Fuel Capacity	138 gal	451 L
Water Capacity	29 gal	110 L
Holding Tank Capacity	36 gal	136 L
Bridge Clearance	6'0"	1.83 m
Bridge Clearance	201	
w/Ārch/Hardtop	8'8"	2.64 m
Bridge Clearance w/Sport Top	8′5″	2.56 m
Draft	37″	.94 m
Deadrise	22°	22°



MIDNIGHT SAPPHIRE METALLIC Flagship Graphic D w/Steel and Moonlight Silver Accents

Moondust Cockpit with Midnight Blue Accent Striping and Chrome Silver/Midnight Blue Piping



MERCURY



FORMULA

v



330 CBR Sterndrive BLACK ONYX METALLIC FLAGSHIP GRAPHIC A w/Garnet Metallic and Moonlight Silver Accents www.formulaboats.com

ST.



-1

MOONLIGHT BAY FABRIC PACKAGE Open-Grain Ravenwood Cabinetry with Gray Onyx Corian® and Beluga Ultraleather"

330 Crossover Bowrider Specifications LOA LOA w/Extended Swim Platform 34′4″ 33'0" 10.06 m

14

LOA OB/Trailered Maximum Beam Approximate Weight (SD/OB) Approximate Weight w/Hardtop (SD/OB) Cabin Headroom Cabin Headroom Fuel Capacity (SD/OB) Water Capacity Holding Tank Capacity Bridge Clearance Bridge Clearance w/Arch Bridge Clearance w/Hardtop Draft Deadrise

36′6″/38′7″ 10′3″ 3.12 m 12,750/13,200 lbs 5,783/5,987 kg 13,375/13,825 lbs 6'0" 151/216 gal 25 gal 26 gal 6'6" 9'1" 9'4" 35" 21° 6,067/6,271 kg 1.83 m 571/818 L 94 L 98 L 1.98 m 2.02 m 2.92 m 2.84 m .89 m 21º

10.46 m

11.13/11.76 m







MOONLIGHT B

0

1.80

MOONLIGHT BAY FABRIC PACKAGE Sun Bleached Gray Cabinetry with Gray Onyx Corian" and Hammerhead Ultraleather"



MIDNIGHT BLUE METALLIC TO CRYSTAL BLUE METALLIC FUSION GRAPHIC B w/Steel and Crystal Blue Accents

www.formulaboats.com

100 201

FORMULA

30

- 4

20

1



350 CBR/SS Specifications

	35'0"	10.67 m
im Platform	37′11″	11.56 m
ed	38'9"/40'10"	11.81/12.45 m
	10′9″	3.28 m
Veight (SD/OB)	13,800/14,350 lbs	6,260/6,509 kg
eight (SD/OB)	13,725/14,275 lbs	6,226/6,475 kg
ate Weight		
OB)	14,425/14,975 lbs	6,543/6,793 kg
te Weight		
OB)	14,350/14,900 lbs	6,509/6,759 kg
m	6'2"	1.88 m
SD/OB)	162/252 gal	613/954 L
у	29 gal	110 L
apacity	37 gal	140 L
ce	6'10"	2.08 m
ce w/Arch	9'5"	2.87 m
ce w/Hardtop	9'8"	2.95 m
	39″	.99 m
	21°	21º







MOONLIGHT BAY Décor Package

Open-Grain Sunbleached Gray Cabinetry with Gray Onyx Corian® Beluga Ultraleather™ and Tungsten Oak Flooring



FORMULA 38055C

18

BLACK ONYX METALLIC Flagship Graphic C w/Garnet and Silver Diamond Accents White Cockpit with Liquid Silver Accent Striping and Dynasty Black/Garnet Piping

Laymarine

FORMULA



10



MIDNIGHT SAPPHIRE TO OCEAN BLUE METALLIC FUSION GRAPHIC B w/Steel and Ocean Blue Accents WWW.formulaboats.com







380 Super Sport Crossover Specifications 38'0" 11.58 m

LOA LOA OB/Trailered LOA Sterndrive w/Extended Swim Platform Maximum Beam Approx. Wt. (OB Tpl/T600s) 20,500/20,900 lbs Approximate Weight (SD) 21,200 lbs Cabin Headroom Fuel Capacity (OB/SD) Water Capacity Holding Tank Capacity Bridge Clearance w/Mast Light Down/Radar/Light Up Draft Deadrise

40'10"/43'2" 40*°7″* 11*°6″* 6'5" 300/250 gal 43 gal 37 gal 9′4″/10′4″/11′8″ 41‴ 21°

12.37 m 3.50 m 9,299/9,480 kg 9,616 kg 1.96 m 1,135/946 L 162 L 140 L 2.84/3.15/3.56 m 1.04 m


21°

12.45 m/13.11 m



COBBLESTONE COVE Décor Package

Open-Grain Ravenwood Cabinetry with Gray Onyx Corian® Shield Ultraleather™ and Gray Wash Flooring









REGATTA BLUE TO SILVER DIAMOND Flagship Fusion Graphic B w/Silver Diamond and Garnet Accents

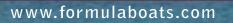
Moondust Cockpit with Regatta Blue Accent Striping and Chrome Silver/Garnet Piping



















23



FORMULA

400 Super Sport Crossover Specifications

40″

21°

LOA LOA OB/Trailered Maximum Beam Approximate Weight Cabin Headroom Fuel Capacity Water Capacity Water Capacity Holding Tank Capacity Bridge Clearance w/Mast Light Down/Radar/Light Up Draft Deadrise

O

12.19 m 13/13.6 m 3.66 m 10,770 kgs 1.96 m 1,514 L 212 L 162 L

3.22/3.48/4.04 m 1.02 m 21°



COBBLESTONE COVE Décor Package

Cognac Mahogany Gloss Cabinetry with Limestone Corian® Shield Ultraleather™ and Coastal Oak Flooring





in





53

MIDNIGHT BLUE TO CRYSTAL BLUE Flagship Fusion Graphic A w/Steel and Crystal Blue Accents

Moondust Cockpit with Crystal Blue Accent Striping and Steel/Midnight Blue Piping











www.formulaboats.com

FORMULA







430 Super Sport cifications

50

LOA LOA OB/Trailered Maximum Beam Maximum Beam Approximate Weight Cabin Headroom Fuel Capacity Diesel Capacity - Generator Water Capacity Holding Tank Capacity Bridge Clearance w/Radar Mast Light Down Mast Light Up Draft Draft Deadrise

0

Crossover Spe
crossover spec
43'0"
45'6"/47'7"
12´0″
26,660 lbs
6'6"
500 gal
30 gal
56 gal
43 gal
11′9″
13′6″
41″
21°

13.1 m 13.9 m/14.5 m 3.66 m 12,090 kgs 1.98 m 1,892 L 1,892 114 L 212 L 162 L 3.58 m 4.11 m 1.04 m 21º

FORMULA 430ASC

CARIBBEAN BAY METALLIC Flagship Graphic A w/Midnight Sapphire and Steel Accents White Cockpit with Caribbean Bay Accent Striping and Steel/Midnight Blue Piping













430 All Sport Crossover Specifications

430 All Sport (LOA LOA OB/Trailered Maximum Beam Approximate Weight Cabin Headroom Fuel Capacity Diesel Capacity - Generator Water Capacity Holding Tank Capacity Bridge Clearance w/Radar, Mast Light Down Mast Light Up Draft Deadrise

43`0" 45`6"/47`7" 12`0" 27,540 lbs 6`6" 500 gal 30 gal
56 gal
43 gal
45 gui
11′9″ 13′6″
43″
21°

Cations 13.11 m 13.9 m/14.63 m 3.66 m 12,490 kgs 1.98 m 1,892 L 114 L 212 L 162 L 3.58 m 4.11 m 1.09 m 21°





30

1º

MOONLIGHT BAY Décor Package

Sunbleached Gray Cabinetry with Gray Onyx Corian® Beluga Ultraleather™ and Tungsten Oak Flooring







FORMULA 500 SSC

MIDNIGHT BLUE METALLIC Flagship Graphic D

V FORMULA

w/Ocean Blue and Moonlight Silver Accents Hammerhead Ultraleather[™] and Moondust Cockpit with Custom Embossed Lumbar







www.formulaboats.com



500 Super Sport Crossover Specifications

OA to Transom	50'0"
_OA	53′4″
OA OB/Trailered	53′10″/5
Maximum Beam	14´6″
Approximate Weight	43,400 lb
Cabin Headroom	6′7″
Fuel Capacity	650 gal
Diesel Capacity - Generator	50 gal
Nater Capacity	100 gal
Holding Tank Capacity	60 gal
Bridge Clearance	
w/radar, mast down	12´0″
Bridge Clearance w/mast & VHF antennas up	19110″
Draft	53″
Deadrise	19°
Jedanse	17

6′3″

15.24 m 16.26 m 16.41/17.15 m 4.42 m 19,686 kg 2.01 m 2,460 L 189 L 380 L 227 L 227 L 3.66 m 6.05 m 1.35 m 19°



FORMULA DESIGNER FLEX Décor Package

Sunbleached Gray Cabinetry with Gray Onyx Corian® Beluga Ultraleather™ and Tungsten Oak Flooring

EDF







-














CABIN DÉCOR SELECTIONS



Formula's décor selections complement exterior color choices with designer expertise. Three stunning décor themes include our cool Moonlight Bay, sophisticated Cobblestone Cove and warm Gold Coast Beach. FORMULAFLEX[™] offers further personalization, allowing the enjoyable experience of designating pillow, drapery and bedspread fabrics from beautifully coordinated collections.






FORMULA GRAPHIC SELECTIONS

Formula graphics are created using a multi-stage process applying premium Axalta[™] ChromaPremier[®] basecoat and Imron° Elite clearcoat, keeping your graphic vivid, bright and beautiful year after year. Only Formula's signature process creates brilliantly deep Metallic graphics, impossible with gelcoat or Imron paint alone. A wide variety of color/graphic combinations includes Standard, Flagship and Fusion designs. And, only at Formula can you express your personal taste with FormulaFlex[™]- select the exterior graphic you like with any combination of more than 30 basecoat colors. FormulaFlex MyWay[™] offers virtually endless possibilities, matching any of the 2,534 solid colors in the Pantone Matching System[®] or any of the thousands of colors from the major worldwide automotive manufacturers. With all these choices, your Formula is sure to be spectacular!

Graphic COLOR SELECTIONS



*Cool or Warm accent #Garnet accent

Graphic DESIGN SELECTIONS CBR/BR/SS SSC/ASC Standard - A Standard - A Flagship - A Flagship - A Standard - B Standard - B Flagship - B Flagship - B Standard - C Standard - C Flagship - C Flagship - C

Build Your Formula

---- he

Formula's unique program, "Build Your Formula," makes the exciting process of choosing your Formula options and graphics much easier. Scan the QR code to "Build Your Formula" at formulaboats.com.

Formula Website & Social Media

Standard - D

Flagship - D

Fusion

Formula's website and social media pages are continually updated with new articles, pictures and news. Check out

the latest Formula blog site, video page, dealer and owner events, boat care articles, Owners Resources and Formula's company history. Order a catalog, visit the feedback/e-mail section with comments or suggestions and sign up for our monthly Formula E-News to keep on track with up-to-date information. Look for Formula online at: formulaboats.com, www.formulagear.com and www.facebook.com/formulaboats. Click on these sites to see the newest and best of Formula!



Formula Lineup

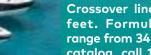
The Formula powerboat lineup includes Crossover, BR, Sun Sport and PC models. The Bowrider/Sun Sport series ranges from 24 to 35 feet, while the popular Crossover lineup ranges from 33 to 50 feet. Formula Performance Cruisers range from 34 to 40 feet. To receive a free catalog, call 1.800.736.7685 or scan the QR code or visit formulaboats.com to locate your nearest

Formula dealer!

¥ FORMULA

回点料书







Standard - D

Flagship - D

www.formulagear.com. Canvas Covers

Formula Gear

Formula Gear and Accessories offer

the latest top-quality items featuring

the impressive Formula logo. If you

like up-to-date colors and styling,

visit your Formula dealer or order

online at the Formula Gear website,



Formula custom-fitted canvas features color coordinated, non-fading Sunbrella® acrylic fabric w/SeaMark[®] vinyl undercoating. Canvas packages include 316L stainless steel framework and weatherresistant YKK° zippers. All Formula hardtop enclosures feature polycarbonate Lexan° front connectors as standard for clear viewing.







FORMULA BOATS 2200 West Monroe Street • P.O. Box 1003 • Decatur, IN 46733

FORMULA

Your Formula Dealer:

www.FORMULABOATS.com

O Fall

Follow us on Instagram

Visit us on Facebook

Follow us on Twitter

© Copyright 2022 by Porter, Inc. Formula, Thunderbird and the Thunderbird logo are registered trademarks of Porter, Inc. Formula reserves the right to make product changes and improvements throughout the model year.